



Advanced Windows Store App Development using C#

# Pass Microsoft 70-485 Exam with 100% Guarantee

Free Download Real Questions & Answers **PDF** and **VCE** file from:

https://www.lead4pass.com/70-485.html

100% Passing Guarantee 100% Money Back Assurance

Following Questions and Answers are all new published by Microsoft Official Exam Center

Instant Download After Purchase

100% Money Back Guarantee

- 😳 365 Days Free Update
- 800,000+ Satisfied Customers





### **QUESTION 1**

You need to ensure that the app uploads media and files to the media manager service.

What should you do? (Each correct answer presents part of the solution. Choose all that apply.)

A Insert the following line of code at line AP28.

IReadOnlyList<UploadOperation> upload =
await BackgroundUploader.GetCurrentUploadsAsync();

B. Insert the following line of code at line AP28.

UploadOperation upload = await uploader.CreateUpload(uri, uploadGrp);

- C. Insert the following line of code at line AP28. UploadOperation upload = await uploader.oreateUploadAsync(uri, uploadGrp);
- D. Insert the following line of code at line Apro

IReadOnlyList<StorageFile> files = await picker.PickMultipleFilesAsync
();

E. Insert the following line of code at line AP19.

```
IReadOnlyList<StorageFile> files = await picker.PickSingleFilesA:
();
```

- A. Option A
- B. Option B
- C. Option C
- D. Option D
- E. Option E
- Correct Answer: BD

#### **QUESTION 2**

You are developing a Windows Store app that downloads large files from the Internet by using background tasks.

The app includes the following:

taskInstance is an instance of the IBackgroundTask interface that provides access to a background task instance.

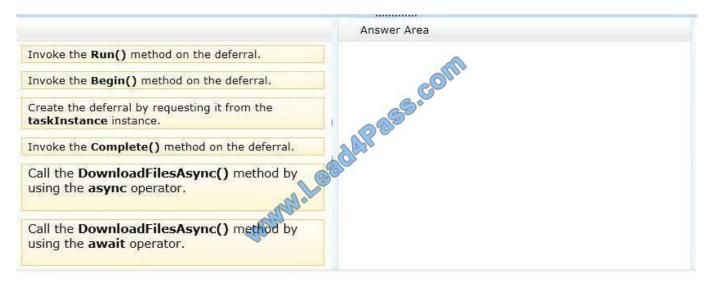
DownloadFilesAsyncQ is the asynchronous method that performs the download.



You need to ensure that the app performs the download operation asynchronously in a background task.

Which three actions should you perform in sequence? (To answer, move the appropriate actions from the list of actions to the answer area and arrange them in the correct order,)

#### Select and Place:



#### Correct Answer:

	Answer Area
Invoke the <b>Run()</b> method on the deferral.	Create the deferral by requesting it from the
Invoke the <b>Begin()</b> method on the deferral.	taskInstance instance.
	Call the <b>DownloadFilesAsync()</b> method by using the <b>async</b> operator.
	Invoke the Complete() method on the deferral.
	361
and a	
Call the <b>DownloadFilesAsync()</b> method by using the <b>await</b> operator.	

#### **QUESTION 3**

You are developing a Windows Store app that caches user application data in the local data store. The app must create a setting named UserName within a container named UserSettings. The app must store the user name in the local store.

You need to meet the requirements.



How should you complete the code segment? (To answer, drag the appropriate options to the correct location or locations. Each option may be used once, more than once, or not at all. You may need to drag the split bar between panes or

scroll to view content.)

#### Select and Place:

	Answer Area
Always	var localStore = ApplicationData.Current
LocalSettings	var userContainer = localStore.CreateContainer("UserSettings",
localStore	Windows.Storage.ApplicationDecoreateDisposition.
LocalFolder	if ( .Containers.ContainsKey("UserSettings"))
Existing	.containers.containskey("OserSettings"))
Values	localStore .Containers["UserSettings"]
Name	["UserName"] = "TestUser";
userContainer	

#### Correct Answer:

	Answer Area
	<pre>var localStore = ApplicationData.Current LocalSettings; var userContainer = localStore.CreateContainer("UserSettings",</pre>
	Windows.Storage.ApplicationDetecreateDisposition. Always );
LocalFolder	if ( localStore .Containers.ContainsKey("UserSettings"))
Existing	i ii (
	localStore .Containers["UserSettings"]
Name	. Values ["UserName"] = "TestUser";
userContainer	3

## **QUESTION 4**

You are developing a Windows Store app that will provide users with the ability to perform price comparisons between online retailers.

You build a user interface (UI) that has a button. The button is used to perform the price comparisons. You write an event handler that contains the following code:



```
01 private void Button_Click(object sender, RoutedEventArgs e)
02 {
03 Eutton fetchButton = sender as Button;
04 fetchButton.IsEnabled = false;
05 Task<double> priceFetch1 = Task Run(() => GetPrice(_retailer1,_item));
06 Task<double> priceFetch2 = Task.Run(() => GetPrice(_retailer2,_item));
07
08 }
```

You need to ensure that once the button is clicked, the button is disabled until the comparison completes. The solution must prevent the app from blocking access to the UI. Which code segment should you insert at line 07?



D. Option D

Correct Answer: C



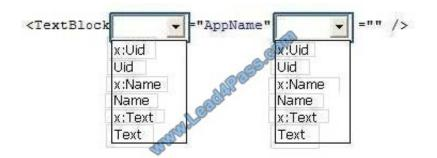
## **QUESTION 5**

You are developing a Windows Store app. You have the following resource table.

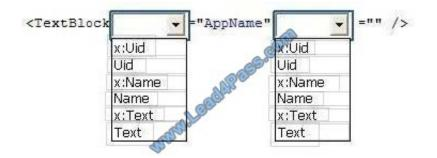
	Name	- Value	Comment
•	AppName	Contoso Works	
*		and the second second	

You need to bind the text resource to a XAML text block.

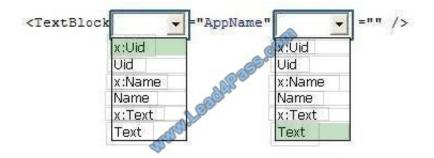
How should you complete the code segment? (To answer, select the appropriate option from each dropdown list in the answer area.)



Hot Area:



Correct Answer:





70-485 Practice Test

70-485 Exam Questions

70-485 Braindumps



To Read the Whole Q&As, please purchase the Complete Version from Our website.

# Try our product !

100% Guaranteed Success
100% Money Back Guarantee
365 Days Free Update
Instant Download After Purchase
24x7 Customer Support
Average 99.9% Success Rate
More than 800,000 Satisfied Customers Worldwide
Multi-Platform capabilities - Windows, Mac, Android, iPhone, iPod, iPad, Kindle

We provide exam PDF and VCE of Cisco, Microsoft, IBM, CompTIA, Oracle and other IT Certifications. You can view Vendor list of All Certification Exams offered:

## https://www.lead4pass.com/allproducts

# **Need Help**

Please provide as much detail as possible so we can best assist you. To update a previously submitted ticket:



#### **One Year Free Update**



Free update is available within One Year after your purchase. After One Year, you will get 50% discounts for updating. And we are proud to boast a 24/7 efficient Customer Support system via Email.



To ensure that you are spending on quality products, we provide 100% money back guarantee for 30 days

**Money Back Guarantee** 

from the date of purchase



#### Security & Privacy

We respect customer privacy. We use McAfee's security service to provide you with utmost security for your personal information & peace of mind.

Any charges made through this site will appear as Global Simulators Limited. All trademarks are the property of their respective owners. Copyright © lead4pass, All Rights Reserved.